

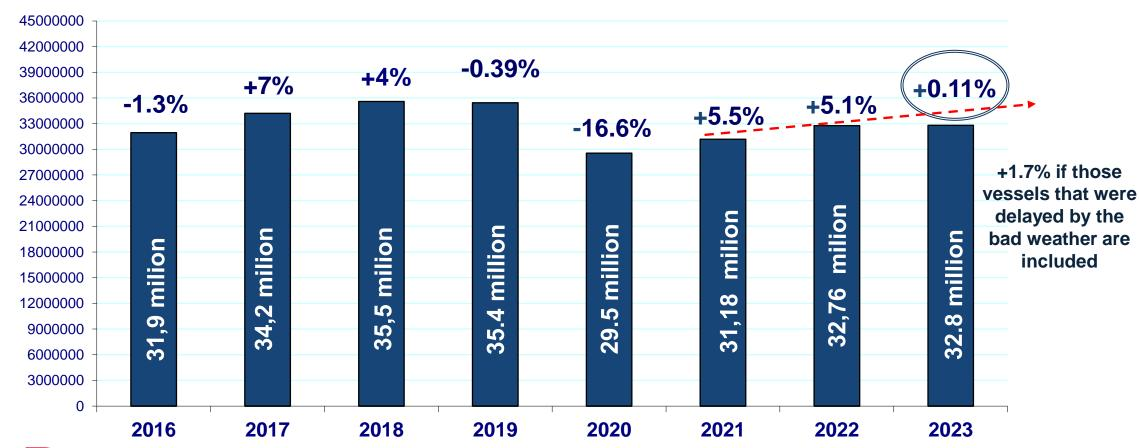
## PORT OF BILBAO

**Annual Report 2023** 



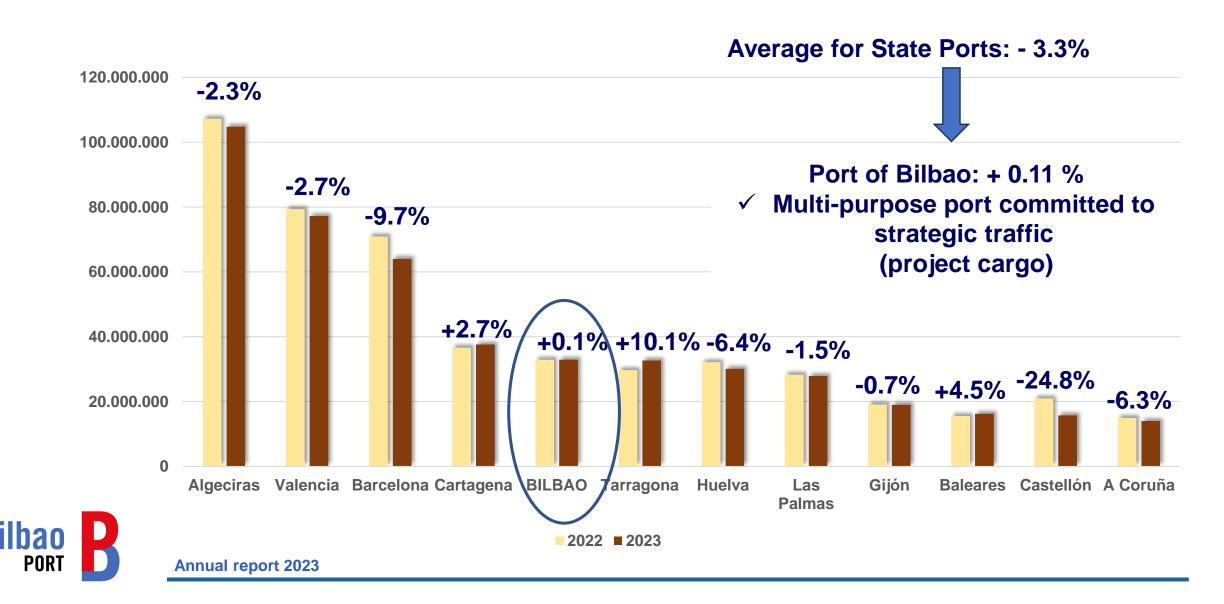
#### **Trend in Port Traffic**

(in tonnes)

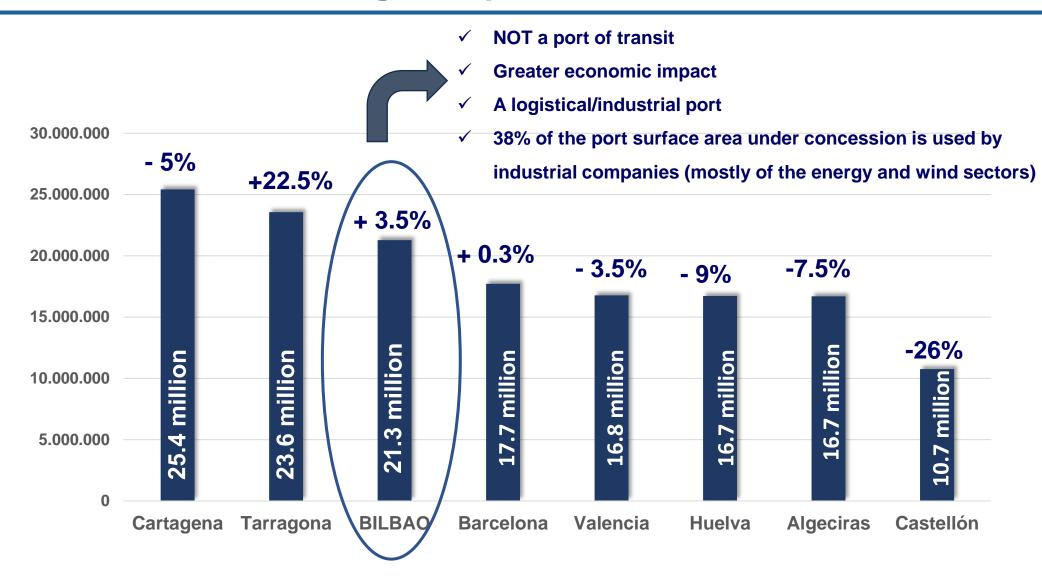




## **Traffic in the Main Spanish Ports**

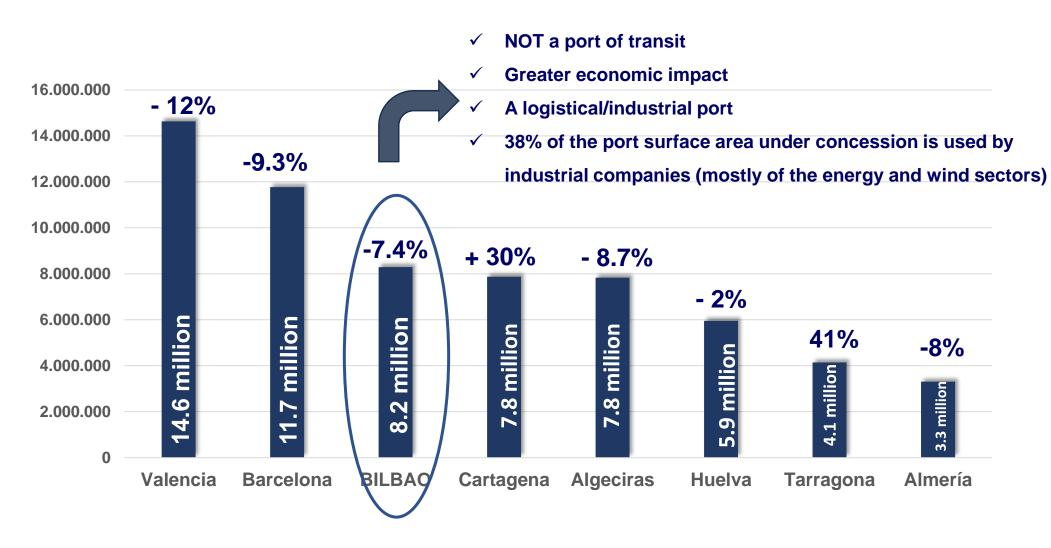


## **Ranking in Import Traffic**





## **Ranking in Export Traffic**





## **Trend in Cargo Types**

Liquids 20,644,492 +1%

Solids 3,918,759 +4%

Containers 5,229,408 -3% 392,335 TEUs
Bilbao - 0.9%
State Ports: -5,5%

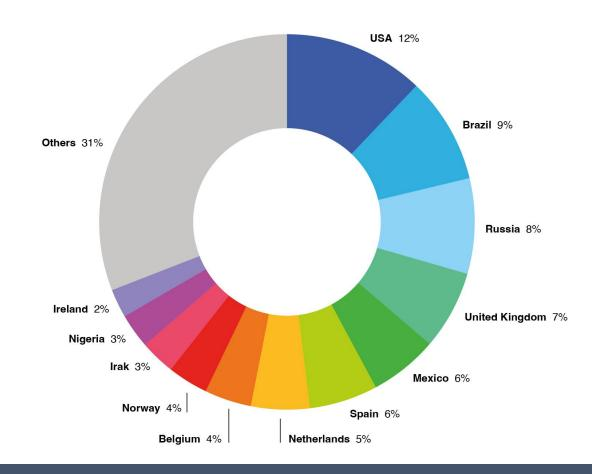
Conventional cargo 3,009,753 -5%



3,600 special transport consignments, an average of 10 per day



#### **Main Markets**



Bilbao, gateway for 33% of all dry cargo between Spain and the United Kingdom and Ireland



## 1,291 Vessels



+96 vessels


+9% GT

Vessel size is up 9% due to the increase in the number of calls by container ships, cruise ships and the new and more sustainable roll-on/roll-off vessels



## **Passengers (+26.5%)**







#### **Rail-Port Traffic**

### 4,238 trains, an average of almost 12 trains per day



- ✓ 29% of containers entering or leaving the port by rail.
- ✓ Agreements with Adif: contract to manage the container terminal.
- ✓ Strategic projects. Atlantic corridor and southern rail bypass.



#### Turnover

### **EUR 68.8 million (+5.93%)**

- **✓** Port charges unchanged to support business competitiveness.
- √ 50% discounts on vessel charges for pioneering vessels powered by alternative fuels.
- ✓ Economic-financial sustainability, enabling major investments in the energy transition, infrastructure, intermodality, digitalisation, innovation and port-town relations to be made.



## Port Authority Investments

EUR 18.7 million in 2023

EUR 77.8 million in 2024

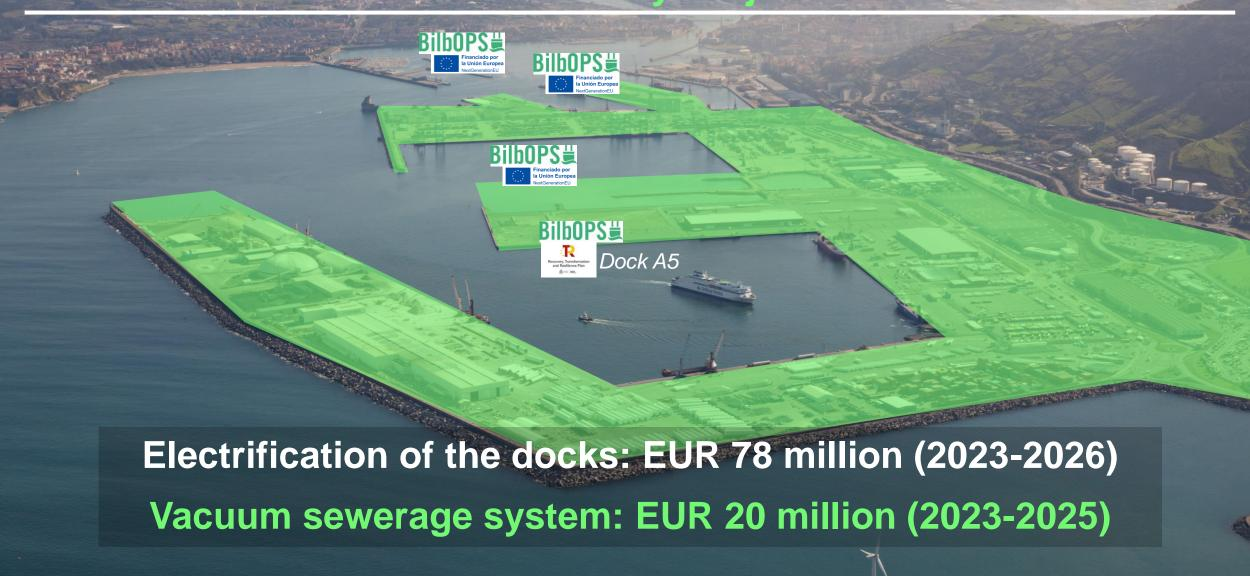
Second phase of central breakwater expansion Completion of AZ0

## Key works:

Tender for the second phase of the central breakwater expansion works for EUR 54.4 million

To be awarded next summer

# Sustainability Projects



# Many thanks













## PORT OF BILBAO

**Annual Report 2023** 

